

Parent Information Pack

TOTLEY PRIMARY SCHOOL

Nourishing our Children to Flourish in the World



School Contact details:

Totley Primary School, Sunnyvale Road, Sheffield, S17 4FB

Tel: 0114 2364482 Fax: 0114 2353403

Email: enquiries@totley.sheffield.sch.uk

Website: www.totley.sheffield.sch.uk





Safeguarding

TOTLEY PRIMARY SCHOOL

Nourishing our Children to Flourish in the World

Safeguarding at our school

Totley Primary School is committed to safeguarding and promoting a safeguarding culture to ensure the happiness, health, and safety of children in school, as responsible citizens both in person and online. All staff receive regular training and are aware of how to keep our pupils safe and what signs to look out for. Our pupils are encouraged to share any concerns and we have robust policies and procedures in place that support safeguarding. We aim for our pupils to be confident in understanding how to keep themselves safe and who to tell if they need help.

Keeping Safe Online

We know that many children at Totley Primary enjoy a range of media, including computers, tablets and games. These are great fun, but it is important to be aware of the risks involved in each of these.

Within our curriculum, we teach safety online to all our children, however it is vital that parents have an overview of what technology children are using and what risks these may pose.

Please find below some useful hints and tips to keep safe on the most popular forms of media. If you believe a child is at risk online, you should contact the school to discuss this. If you believe children are in immediate danger, please call 999 and ask for the police.

Parents can also refer to <u>https://www.thinkuknow.co.uk/</u> for general information with regards to safety online.

Please see our webpages about safeguarding here:





Your Safeguarding Team



Mr Paxman Headteacher Designated Safeguarding Lead



Mrs Corrin Deputy Headteacher Deputy Safeguarding Lead



Mr Atkinson Deputy Headteacher Deputy Safeguarding Lead



Mr Cooper Deputy Designated Safeguarding Lead and Online Safety Officer





TOTLEY PRIMARY SCHOOL

Nourishing our Children to Flourish in the World



At Totley Primary School, our aim is to nourish all aspects of a child's development to enable them to thrive in the world. We are an inclusive school that values high academic achievement and personal development at all stages.

Our inspiring and ambitious curriculum focuses on building children's subject knowledge in all areas and ensuring that this knowledge is retained and applied to authentic and challenging outcomes. Our committed staff team cares deeply for the children and is skilled in planning to meet their individual needs, both personally and academically.

We believe that strong relationships and wellbeing are crucial to children's development, and we encourage everyone at Totley Primary School to build exceptionally positive relationships. Our motto, "Good Friends Stick Together," reinforces this belief. Older children are encouraged to take on responsibilities and be excellent role models for younger children.

We place a strong emphasis on reading and aim for every child to be a fluent reader by the age of seven. If a child is not reading fluently, they are given every opportunity to catch up so that they can access a broad and balanced curriculum.

Our vision of nourishing children to flourish is supported by our school values of Relationships, Outcomes, Attitudes, and Development. We believe that learning is a journey, and we are committed to supporting every child on that journey.

Ben Paxman Headteacher



RDAD At Totley Primary School learning is a journey





Positive relationships provide a true sense of belonging for all our community.



Through a culture of learning, children are life-long, self-motivated learners with the resilience to embrace future challenges.



High expectations drive all children to aspire to achieve exceptional outcomes across and beyond the curriculum.



Nurture the personal growth of happy well-rounded and balanced citizens with a deep-rooted appreciation of British Values.



The Golden Rules

TOTLEY PRIMARY SCHOOL

Nourishing our Children to Flourish in the World

Our Golden Rules are very important to us. In school, we praise and reward children for following and upholding the Golden Rules through awarding House Points, Headteacher's Awards and praising children with warmth and kindness.

Our rules help to keep things fair. We all know that there are times that children need teaching or reminding what it means to behave well. Below is a summery of the steps we take in school if a child does not make the positive choices we expect. You may also find it helpful to refer to the behaviour policy, which is available on the school website <u>here</u>.

Step 1- Verbal warning. The emphasis is always on the poor choice made and labelling of the behaviour, not the child.

Step 2 - second warning and in-class reflection / time out

A second reminder is given if the inappropriate behaviour continues.

If needed, the class teacher conducts a short minute verbal reflection time with the pupil. This could be after the session in the classroom or following a short 'time out'.

Step 3 - consequence and reflection time with a member of the Senior Leadership Team (SLT)

If the child persists in making poor choices, a formal reflection time with SLT is issued, to be completed during the soonest possible break time. This is logged formally in school. Missing break time as a consequence is part of this step.

Step 4– Behaviour Report. A child will go onto behaviour report if three consequence and reflection times are issued in a half term period. This is formally logged in school. Parents will always be informed.

Step 5– Behaviour contract. This is formally logged in school. Specific targets for improvement are identified with the child and parents.

Golden Rules













Attitudes to Learning

TOTLEY PRIMARY SCHOOL

Nourishing our Children to Flourish in the World

What are Attitudes to Learning?

These are the behaviours that we know will help children be successful learners and help them to be ready for their next step in school and life beyond.

How do we teach the attitudes to Learning?

We teach what each attitudes 'looks like'- what would you need to do to develop this attitude? Teachers have worked together to write examples of when each attitude isn't being done well, when it is being done well enough and when it is being done exceptionally well. That way, in school we have a helpful consistency and a clear progression across year groups. We understand that some children, including those with Special Educational Needs, might display their attitudes to learning differently and so we tailor accordingly so every child feels success.

How do we reward children for their Attitudes to Learning?


We give specific praise for showing the behaviour we want to see. Each child has a reward chart- you may have seen a full chart last year when your child earnt a star. When a child has demonstrated an attitude to learning exceptionally well four times, they are awarded a Head Teachers Award. When the chart is full, they are awarded with their bronze star. This is a badge we hope children will wear with pride and publically recognise their achievements. After their Bronze Star, then children will work towards their Silver, Gold and, ultimately, they may reach their Role Model Star.

So there is a clear progression through school, Bronze, Silver, Gold and Role Model Awards restart at the beginning of FS2, Key Stage 1, Lower Key Stage 2 and Upper Key Stage 2. Teachers thought that this way,

the behaviours they teach the children will develop and progress, and it would give enough time for all children to make progress in their attitudes to learning.

How do Attitudes to learning help?

- We recognise and praise children when they show us their exceptional attitudes in the classroom.
- We can teach children what it means to be a Good Listener, Hard Worker, Independent, a Team Player, Confident and Resilient in a very child-friendly way.
- We can talk to children in a reflective way to help them improve their behaviour where this is needed.
- As a school community, we can show children we value the choices







Attitudes to Learning





TOTLEY PRIMARY SCHOOL Nourishing our Children to Flourish in the World Attendance and Punctuality

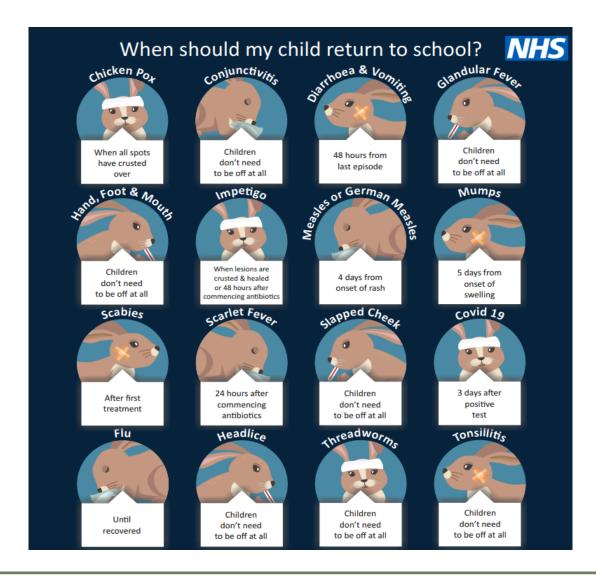
Ensure your child attends school every day they are well enough.

It may sound obvious: children who attend school the most, learn the most and make the most progress.

You should not book a term time holiday. You will not be given permission and it will be formally logged as an unauthorised absence.

Penalty notices will be issued by the Local Authority.

Data from 2019 shows that 84% of Key Stage 2 pupils who had 100% attendance achieved the expected standard, compared to 40% of pupils who had attendance under 90%.





TOTLEY PRIMARY SCHOOL

Nourishing our Children to Flourish in the World

Arriving on time to school is really important. At the start of each day, children do important retrieval tasks. This is when children revisit prior learning which helps them to remember it for longer. If your child arrives 5 minutes late, they miss these important opportunities for their learning. Being 5 minutes late each day is the same as 3 whole days of lost learning!

What you can do:

- Set a reasonable and consistent bed time to make sure they get enough sleep.
- Help your child to get their clothes and equipment ready before they go to bed.
- Have a regular routine for the start of each day that gives enough time for breakfast.
- Get your child to school between 8.40am and 8.45am each day so they have a calm start to the day and don't miss a minute of learning.
- Let us know if your child has missed breakfast. We have plenty of bread and cereal in school– we don't want anyone to go hungry!



The School Day

8.45am	Classrooms open and morning work starts.
8.50am	Classroom doors close and registration begins.
8.55am	Arriving after this time is officially recorded as late.
Morning break	20 minutes. Different times for different key stages.
Lunch	1 hour. Different times for different key stages.
Afternoon break	FS2 and KS1 only
3.15pm	School day ends and after school clubs begin.





Learning Together At Totley Primary School

FOTLEY PRIMARY SCHOOL

Nourishing our Children to Flourish in the World

If nothing has been remembered, nothing has been learnt.



At Totley Primary, we devote time to remembering what we have already covered in class. This helps important learning to stick in your child's long term memory. We call these tasks Retrieval Practice (recalling prior learning in order to help is stick) and Refresh (a task to remember the most useful learning for right now).





Talking about school

Talking to your child about their day at school is really important and very helpful for their learning. But...

'What did you do at school today?' asked Dad.

'Nothing,' mumbled Bob.

The article from The School Run at <u>this link</u> might be useful for you.

Some top tips:

Be specific

'Tell me one thing you learnt today that you didn't know this morning.'

'Did you ask your teacher for help with anything today?'

'Did you help anyone on the playground?'

'Who thinks up the best games?'

Text messages home

We will text you from time to time about your child's learning.

E.g. "Learning Together at TPS in FS2. Ask me which sound I learnt in phonics today. Can I remember 'ck' special friends?"

" Learning Together at TPS in Y2. Ask me about the continents of our planet. Can I remember all 7 from geography today?"

"Learning Together at TPS in Year 4. Ask me about the first chapter of Harry Potter and the Philosopher's Stone.

Here is an overview of what we will be learning in the Autumn Term.

•

•

•

As artists, we will be exploring repeating patterns and creating our own using different media. We will take inspiration from the artist Lynn Flavell.

As citizens, we will be talking about healthy friendships. We will be discussing how to keep our bodies and our minds healthy, and learning about keeping safe online.

As computer technicians, we will be learning how to use a computer correctly. This will include how to turn off/on a PC, how to use a mouse to click and drag objects, and what each major part of a computer is used for.

As designers, we will be investigating different food groups and learning how to chop, peel and grate foods in order to prepare a healthy snack.

(As geographers, we will be exploring Totley using maps and photos.

As historians, we will find out how to learn about the past. We will use this knowledge to discover how Totley Primary School and Totley village has changed.

(CM) As musicians, we will learn to chant and sing a variety of songs and use basic musical terminology to describe the music we sing and listen to. We will be enjoying singing lessons each week with our singing teacher, Charlotte.

As sportspeople, we will be developing fundamental skills such as running, jumping and throwing in athletics; and be using rhythm, movement, shape and direction to create routines in dance.

As theologists, we will be learning about the similarities and differences between Christianity and Hinduism.

As scientists, we will be learning to answer 'what is a living thing?'. We will look at the structure of the human body. We will also learn to describe and sort different types of animals.

As mathematicians, we will cover a wide range of skills and knowledge needed to be a Y1 mathematician. **We will:**

- Learn about place value and use numbers up to 100.
- Learn how to calculate using the operations of addition and subtraction.
 - Learn to count in multiples of 2, 5 and 10.
 - Learn the names and basic properties of 2D and 3D shapes
 - Learn to calculate with fractions

As writers, we will practice orally rehearsing sentences and continue to develop our phonics skills to help us write these down. Our writing will be inspired by stories that we read in class and experiences that we will enjoy together this term.

> As a reader, we are developing skills to aid our comprehension of the texts we are reading including predicting, making inferences and exploring word meaning.



Here is an overview of what we will be learning in the Spring Term.

CURRICULUM

•

•

•

As artists, we will be learning to mix colour to create moods in our paintings and using these skills to produce a landscape inspired by Henri Matisse.

As citizens in Personal Development, we will be learning about how to stay safe at home, in the community and online.

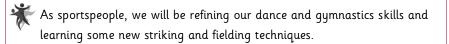
As computer technicians, we are learning to write algorithms to programme BeeBots and start creating simple codes.

As designers, we will learn about levers and use this knowledge to design, make and evaluate a moving toy.

As geographers, we are learning to describe Totley using the geographical terms human and physical features. We will also learn about the countries and capital cities of the United Kingdom.

As historians, we are learning about how toys have changed over time.

(CM) As musicians, we are learning to learn tuned and un-tuned percussion to perform and compose a simple piece of music.



9

As theologists in Religious Education, we will be discovering how Hindus and Christians celebrate marriage and the arrival of a new baby. We will also learn about the Easter story.

As scientists, we are learning to identify, describe and test a variety of materials.

As mathematicians, we will be consolidating and developing the maths skills we covered in the Autumn term .

- We will be comparing numbers up to 100 using our understanding of place value.
- We will solving and comparing one step addition and subtraction problems.
- We will begin to use repeated addition to count in 2s, 5s and 10s.
- We will be comparing 2D and 3D shapes using our understanding of their basic properties.
- We will be exploring time, weight and capacity.

As writers, we will be developing our writing skills by orally rehearsing and writing longer sentences that include adjectives and simple conjunctions. Our writing will be inspired by some high quality narratives that we read in class.

As a reader, we are developing skills to aid our comprehension of the texts we are reading including predicting, making inferences and exploring word meaning.







Here is an overview of what we will be learning in the Summer Term.

As artists, we will be creating textures with line shape and thickness. We will be creating a collaborative piece of art work inspired by Maurice Sendak. As citizens in Personal Development, we will be using children's stories to explore some of the protected characteristics. • As computer technicians, we are learning to use photos, videos and • sound recordings to share our knowledge. As designers, we will learn to sew a simple running stitch to create a bookmark. We will also make a clay pot using the coil technique. As geographers, we are comparing the places of Totley and Filey and learning the names of the oceans that surround our island. As historians, we are learning about the Wright brother's first flight and exploring factors that helped them to succeed. 🕬 As musicians, we are learning about Big Band music and creating compositions inspired by this genre. c m As sportspeople, we will be using the skills we have learned so far to play games as a team and compete in athletic events. As theologists in Religious Education, we are learning some important stories from Christianity and Hinduism.

As scientists, we are learning to describe parts of a plant and observe how they change over time.

As mathematicians, we will be using and combining our maths skills to solve more complex problems.

- We will be comparing calculations using all four operations.
- We will be learning to tell the time to o'clock, quarter pat, half past and quarter to.
 - We will be exploring division and fractions.
- We will be beginning to measure length using standard units.
- We will be comparing 2D and 3D shapes using our understanding of their basic properties.
- We will begin to explore more open ended maths challenges.

As writers, we will be refining our year 1 writing skills by using a wider range of conjunctions, suitable adjectives and more ambitious vocabulary to plan and compose simple narratives and information texts. Our writing will be inspired by some high quality fiction and non-fiction materials.

As a reader, we are developing skills to aid our comprehension of the texts we are reading including predicting, making inferences and exploring word meaning.



September (21 Days)										
м	т	W	Т	F	S	S				
						1				
2	3	4	5	6	7	8				
9	10	11	12	13	14	15				
16	17	18	19	20	21	22				
23	24	25	26	27	28	29				
30										
Dec	emb	oer (1	15 Da	iys)						
М	т	W	Т	F	S	S				
	cemb T	er (1 W	15 Da T		S	S				

					-	-
						1
2	3	4	5	6	7	8
9	10	11	12	13	14	15
16	17	18	19	20	21	22
23	24	25	26	27	28	29
30	31					

Ma	March (20 Days)											
М	т	w	т	F	S	S						
					1	2						
3	4	5	6	7	8	9						
10	11	12	13	14	15	16						
17	18	19	20	21	22	23						
24	25	26	27	28	29	30						
31												

June (21 Days)										
М	т	W	т	F	S	S				
						1				
2	3	4	5	6	7	8				
9	10	11	12	13	14	15				
16	17	18	19	20	21	22				
23	24	25	26	27	28	29				
30										

-
S
6
13
20
27

January (20 days)											
м	т	w	т	F	S	S					
		1	2	3	4	5					
6	7	8	9	10	11	12					
13	14	15	16	17	18	19					
20	21	22	23	24	25	26					
27	28	29	30	31							

'	April (11 Days)										
	М	т	W	т	F	S	S				
		1	2	3	4	5	6				
	7	8	9	10	11	12	13				
	14	15	16	17	18	19	20				
	21	22	23	24	25	26	27				
1	28	29	30								

July (17 Days)											
м	т	W	т	F	S	S					
	1	2	3	4	5	6					
7	8	9	10	11	12	13					
	15		_								
21	22	23	24	25	26	27					
28	29	30	31								

Nov	November (20 Days)											
м	т	w	т	F	S	S						
				1	2	3						
4	5	6	7	8	9	10						
11	12	13	14	15	16	17						
18	18	20	21	22	23	24						
25	26	27	28	29	30							

Fe	February (15 days)											
М	т	W	т	F	S	S						
					1	2						
3	4	5	6	7	8	9						
10	11	12	13	14	15	16						
17	18	19	20	21	22	23						
24	25	26	27	28								

May (16 Days)										
М	т	W	т	F	S	S				
			1	2	3	4				
5	6	7	8	9	10	11				
12	13	14	15	16	17	18				
19	20	21	22	23	24	25				
26	27	28	29	30	31					

August						
М	т	w	т	F	S	S
				1	2	3
-4	5	6	7	8	9	10
11	12	13	14	15	16	17
18	19	20	21	22	23	24
25	26	27	28	29	30	31



Denotes Bank Holidays

195 days – including 5 days to be taken as professional development days for teaching staff



Denotes School Holidays

School closed to children. INSET training day for staff.



Uniform Guide



White or navy polo shirt



Navy jumper or cardigan Navy jumper/sweater/plain hoodie on PE days



Black, grey or navy



Black, grey or navy skirt



Navy gingham dress



trousers or shorts



Any school shoes or trainers



Up to two studded earrings Earrings will need to be **removed** (not just taped) for PE.



House team coloured t.shirt (can be without logo)



Watches allowed, but no smart watches PE KIT



Black joggers, shorts or leggings



No make-up, nail polish or lip gloss



Hair tied back for PE and DT





TOTLEY PRIMARY SCHOOL

Nourishing our Children to Flourish in the World

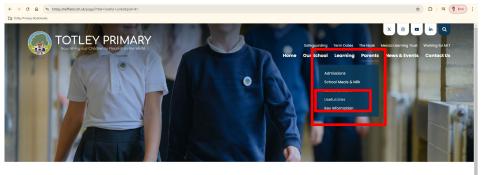
Letters Home

Each week, we email home a letter which contains links to whole-school or year group-specific letters.

An example is below.

On the website, you can also access previous letters.

On the website, click Parents.... Useful Links.... Then, scroll down and click Letters. There you'll see whole school letters, and if you scroll down further, you'll see year group-specific letters.








View whole school letters <u>here</u>.

Click the link to see letters for each year group.



<u>FS2</u> <u>Year 1</u> <u>Year 2</u> <u>Year 3</u> <u>Year 4</u> <u>Year 5</u> Year 6

We include these links in our weekly letter too.



School Routines and Other Information

<u>School Timings</u>

Children should arrive to their classroom so they are ready to enter at 8.45am when the bell sounds. At 8.50am, classroom doors will close and children will need to be dropped off at the main entrance. Arriving after 8.55am will result in a late mark being given.

<u>Uniform</u>

School uniform consists of a plain white or navy blue polo shirt and sweatshirt/cardigan, with black or grey on the bottom half. Shoes should be practical and safe (e.g. not flip flops and no heeled shoes), and jewellery is not permitted except a watch and up to 2 studded earrings. Make-up, nail polish and false nails are not permitted. School are able to support families financially by buying uniform and the PTA hold regular uniform sales. We hope that all families will take advantage of pre-loved uniform to help bank balances and the environment! All children are given a Totley Primary School logo badge to wear.

Attendance Policy

Please note that our attendance policy states that no absence will be authorised apart from in <u>exceptional</u> circumstances. The school attendance policy can be found on the website.

<u>Absence</u>

Please report any absence to the school office as soon as possible via a phone call. An absence and punctuality policy is available on the school website.

<u>Homework</u>

Our homework policy has been devised in conjunction with parents, children and staff. **Reading homework will be sent on a Friday in reading folders. These should be kept at home and read several times before being returned to school on Wednesday**. Later in the year spelling homework will be included in this packet. There is an expectation that the children will complete the homework. More information will be sent separately and will be on the website.

<u>PE</u>

PE lessons are on Monday and Thursday. On these days, children should come to school wearing their PE kit of a house-coloured t-shirt or white t-shirt, black shorts and PE pumps / trainers. Outdoor kits include blue or black track-suit and trainers. Earrings must be <u>removed (not taped)</u> for PE. A reminder that new PE T-Shirts do not have the school logo and can be purchased via ParentPay/the school office.

<u>Medicines</u>

An SLT member or 1st-aid trained member of the admin team will administer medicines to avoid parents leaving work during the day to administer medicine to their child. This will, however, only be done if our medical form has been completed. These can be found on the school website or be collected from the school office. Please make sure that any medication which is kept in school (e.g. inhalers, epi-pens etc.) is checked to ensure it is in date.

School Meals and Milk

If you pay for your child's dinner, the price of a school meal remains at $\pounds 2$. Milk is priced at approx. $\pounds 14$ per term (23pence per day). Please make all payments on ParentPay.

Special Education Needs

At Totley Primary School, we take great care in tracking the progress of all our students to ensure that they are achieving to their best of their abilities. For more information, please click here.

Healthy Snacks and Drinks

In FS2 and KS1, children are provided with a healthy snack during the day. In KS2, children are welcome to bring a **healthy snack** to eat at break time (for example, **fruit**, **breadsticks or cereal bars**). Please ensure that your child has a **named water bottle** in school. Water is available for all throughout the day. We have children with severe nut allergies so please ensure that **no nuts or nut-based foods** are brought into school.

<u>Glossary of Terms</u>

Foundation Stage 2 (FS2): This is the child's first year at school.

Key Stage 1: This includes Year 1 and Year 2 (children's second and third years at school).

Key Stage 2: This includes Years 3, 4, 5 and 6. At the end of Year 6, children are assessed and undertake their Key Stage 2 SATs (Standardised Assessment Tests). Parents will receive written confirmation of their child's SATs results when they arrive in school, which -usually around the middle of July and forms part of the child's end of year report.

Special Educational Needs (SEN): Some children may need extra help or support during their time at school. Parents are always consulted and informed when this is the case.

National Curriculum Assessments. These are commonly known as SATs and are taken in the summer term in Year 2 and Year 6. Children are expected to achieve age related expectations.

Phonics. This is the process in which we teach reading. It is a process based on recognising sounds of letters, groups of letters and syllables and is linked to the development of literacy skills in general. Children's progress in phonics is assessed at the end of Y1 and communicated with parents.

Contact Information

We run an open door policy, welcome your feedback and ideas, and strive for effective communication. Should an issue arise, please do not hesitate to contact your child's class teacher or Ben Paxman (Headteacher). We hope that all issues can be resolved in this way; however, our Chair of Governors—Mr Nick Harris—can be can be contacted at chair@totley.sheffield.sch.uk should you require further support.

Headteacher email: <u>headteacher@totley.sheffield.sch.uk</u>

Class teachers can be contacted via the enquiries@totley.sheffield.sch.uk email.

Trips and Events

We are really excited to be able to get back into trips and events after so long of not being able to! Class teachers will be in touch well ahead of any trips or events to give you plenty of notice and opportunities to spread any costs.

