

Parent Information Pack



School Contact details:

Totley Primary School, Sunnyvale Road, Sheffield, S17 4FB

Tel: 0114 2364482 Fax: 0114 2353403

Email: enquiries@totley.sheffield.sch.uk

Website: www.totley.sheffield.sch.uk





Nourishing our Children to Flourish in the World



Safeguarding

Safeguarding at our school

Totley Primary School is committed to safeguarding and promoting a safeguarding culture to ensure the happiness, health, and safety of children in school, as responsible citizens both in person and online. All staff receive regular training and are aware of how to keep our pupils safe and what signs to look out for. Our pupils are encouraged to share any concerns and we have robust policies and procedures in place that support safeguarding. We aim for our pupils to be confident in understanding how to keep themselves safe and who to tell if they need help.

Keeping Safe Online

We know that many children at Totley Primary enjoy a range of media, including computers, tablets and games. These are great fun, but it is important to be aware of the risks involved in each of these.

Within our curriculum, we teach safety online to all our children, however it is vital that parents have an overview of what technology children are using and what risks these may pose. Please find below some useful hints and tips to keep safe on the most popular forms of media. If you believe a child is at risk online, you should contact the school to discuss this. If you believe children are in immediate danger, please call 999 and ask for the police.

Parents can also refer to https://www.thinkuknow.co.uk/ for general information with regards to safety online.

Please see our webpages about safeguarding here:





Your Safeguarding Team



Mr Paxman Headteacher Designated Safeguarding Lead



Mrs Corrin Deputy Headteacher Deputy Safeguarding Lead



Mr Atkinson Deputy Headteacher Deputy Safeguarding Lead

Sometimes, you might need to talk to an adult about things that are worrying you. You can talk to any adult in school, however they might need to pass on what you've said to Mr Paxman, Mrs Corrin or Mr Atkinson. This is because they have a special job in making sure school is a safe and happy place to be.





Nourishing our Children to Flourish in the World



At Totley Primary School, our aim is to nourish all aspects of a child's development to enable them to thrive in the world. We are an inclusive school that values high academic achievement and personal development at all stages.

Our inspiring and ambitious curriculum focuses on building children's subject knowledge in all areas and ensuring that this knowledge is retained and applied to authentic and challenging outcomes. Our committed staff team cares deeply for the children and is skilled in planning to meet their individual needs, both personally and academically.

We believe that strong relationships and wellbeing are crucial to children's development, and we encourage everyone at Totley Primary School to build exceptionally positive relationships. Our motto, "Good Friends Stick Together," reinforces this belief. Older children are encouraged to take on responsibilities and be excellent role models for younger children.

We place a strong emphasis on reading and aim for every child to be a fluent reader by the age of seven. If a child is not reading fluently, they are given every opportunity to catch up so that they can access a broad and balanced curriculum.

Our vision of nourishing children to flourish is supported by our school values of Relationships, Outcomes, Attitudes, and Development. We believe that learning is a journey, and we are committed to supporting every child on that journey.

Ben Paxman Headteacher



ROAD

At Totley Primary School learning is a journey





Positive relationships provide a true sense of belonging for all our community.



High expectations drive all children to aspire to achieve exceptional outcomes across and beyond the curriculum.



Through a culture of learning, children are life-long, self-motivated learners with the resilience to embrace future challenges.



Nurture the personal growth of happy well-rounded and balanced citizens with a deep-rooted appreciation of British Values.



Nourishing our Children to Flourish in the World





The Golden Rules

Our Golden Rules are very important to us. In school, we praise and reward children for following and upholding the Golden Rules through awarding hour points, Headteacher's Awards and praising children with warmth and kindness.

Our rules help to keep things fair. We all know that there are times that children need teaching or reminding what it means to behave well. Below is a summery of the steps we take in school if a child does not make the positive choices we expect. You may also find it helpful to refer to the behaviour policy, which is available on the school website here.

Step 1- Verbal warning. The emphasis is always on the poor choice made and labelling of the behaviour, not the child.

Step 2 – second warning and in-class reflection / time out

A second reminder is given if the inappropriate behaviour continues.

If needed, the class teacher conducts a short minute verbal reflection time with the pupil. This could be after the session in the classroom or following a short 'time out'.

Step 3 - consequence and reflection time with a member of the Senior Leadership Team (SLT)

If the child persists in making poor choices, a formal reflection time with SLT is issued, to be completed during the soonest possible break time. This is logged formally in school and parents will always be informed. Missing break time as a consequence is part of this step.

Step 4— Behaviour Report. A child will go onto behaviour report if three consequence and reflection times are issued in a half term period. This is formally logged in school.

Step 5— Behaviour contract. This is formally logged in school. Specific targets for improvement are identified with the child and parents.

Step 6– Parents will be called into school to discuss suspension.

Golden Rules













Nourishing our Children to Flourish in the World



Attitudes to Learning

What are Attitudes to Learning?

These are the behaviours that we know will help children be successful learners and help them to be ready for their next step in school and life beyond.

How do we teach the attitudes to Learning?

We teach what each attitudes 'looks like'- what would you need to do to develop this attitude? Teachers have worked together to write examples of when each attitude isn't being done well, when it is being done well enough and when it is being done exceptionally well. That way, in school we have a helpful consistency and a clear progression across year groups.


How do we reward children for their Attitudes to Learning?

We give specific praise for showing the behaviour we want to see. Each child has a reward chart—you may have seen a full chart last year when your child earnt a star. When a child has demonstrated an attitude to learning exceptionally well four times, they are awarded a Head Teachers Award. When the chart is full, they are awarded with their bronze star. This is a badge we hope children will wear with pride and publically recognise their achievements. After their Bronze Star, then children will work towards their Silver, Gold and, ultimately, they may reach their Role Model Star.

So there is a clear progression through school, Bronze, Silver, Gold and Role Model Awards restart at the beginning of FS2, Key Stage 1, Lower Key Stage 2 and Upper Key Stage 2. Teachers thought that this way, the behaviours they teach the children will develop and progress, and it would give enough time for all children to make progress in their attitudes to learning.

How do Attitudes to learning help?

- We recognise and praise children when they show us their exceptional attitudes in the classroom.
- We can teach children what it means to be a Good Listener, Hard Worker, Independent, a team Player, Confident and Resilient in a very child-friendly way.
- We can talk to children in a reflective way to help them improve their behaviour where this is needed.
- As a school community, we can show children we value the choices of behaviour for learning.



Attitudes to Learning







Nourishing our Children to Flourish in the World

Attendance and Punctuality

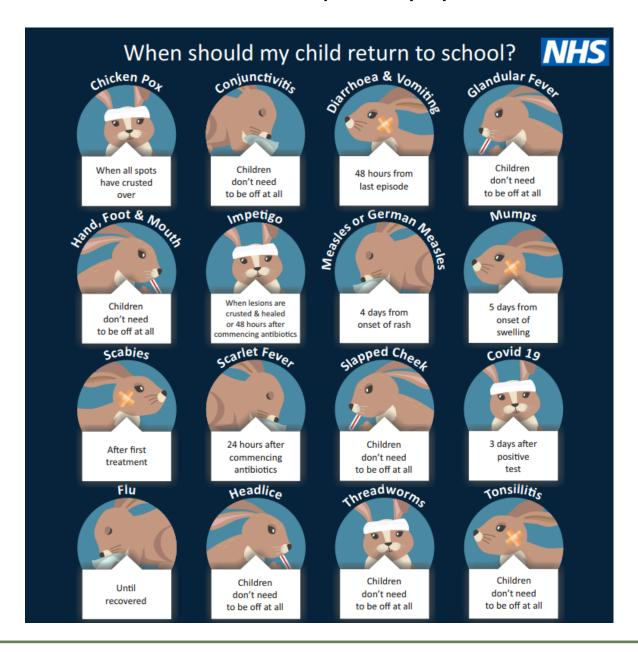


Ensure your child attends school every day they are well enough.

It may sound obvious: children who attend school the most, learn the most and make the most progress.

Do not book a term time holiday. You will not be given permission and it will be formally logged as an unauthorised absence.

You will be fined £120 per child, per parent.





Nourishing our Children to Flourish in the World



Arriving on time to school is really important. At the start of each day, children do important retrieval tasks. This is when children revisit prior learning which helps them to remember it for longer. If your child arrives 5 minutes late, they miss these important opportunities for their learning. Being 5 minutes late each day is the same as 3 whole days of lost learning!



What you can do:

- Set a reasonable and consistent bed time to make sure they get enough sleep.
- Help your child to get their clothes and equipment ready before they go to bed.
- Have a regular routine for the start of each day that gives enough time for breakfast.
- Get your child to school between 8.50 and 8.45am each day so they have a calm start to the day and don't miss a minute of learning.
- Let us know if your child has missed breakfast. We have plenty of bread and cereal in school—we don't want anyone to go hungry!



The School Day

8.45am	Classrooms open and morning work starts.
8.50am	Classroom doors close and registration begins.
8.55am	Arriving after this time is officially recorded as late.
Morning break	20 minutes. Different times for different key stages.
Lunch	1 hour. Different times for different key stages.
Afternoon break	FS2 and KS1 only
3.15pm	School day ends and after school clubs begin.





Nourishing our Children to Flourish in the World



Learning Together At Totley Primary School



If nothing has been remembered, nothing has been learnt.

At Totley Primary, we devote time to remembering what we have already covered in class. This helps important learning to stick in your child's long term memory. We call these tasks Retrieval Practice (recalling prior learning in order to help is stick) and Refresh (a task to remember the most useful learning for right now).





Talking about school

Talking to your child about their day at school is really important and very helpful for their learning. But...

'What did you do at school today?' asked Dad.

'Nothing,' mumbled Bob.

The article from The School Run at this link might be useful for you.

Some top tips:

Be specific

'Tell me one thing you learnt today that you didn't know this morning.'

'Did you ask your teacher for help with anything today?'

'Did you help anyone on the playground?'

'Who thinks up the best games?'


Text messages home

We will text you from time to time about your child's learning.

E.g. "Learning Together at TPS in FS2. Ask me which sound I learnt in phonics today. Can I remember 'ck' special friends?"

"Learning Together at TPS in Y2. Ask me about the continents of our planet. Can I remember all 7 from geography today?"

"Learning Together at TPS in Year 4. Ask me about the first chapter of Harry Potter and the Philosopher's Stone.



Here is an overview of what we will be learning in the Autumn Term.

As artists, we are exploring charcoal and chalk pastel techniques to create different effects. We will be layering colours, using different textures and adding and removing stencils. We will investigate how changing colours affects the mood.



As citizens, we are learning how to keep ourselves safe mentally, physically and online.



As computer technicians, we are learning how to log in to a computer, open, edit and save a document.

As designers, we are exploring different materials and their uses to inform our understanding of textiles to design of a Christmas bag. We will learn different ways to join materials and add details.

As geographers, we will learn the names of the 7 continents and 5 oceans.

To do this we will use atlases, maps, globes and Google Earth. We will also learn how to describe locations using 2 figure grid references.

As historians, we will learn about two of our key historical figures, Florence Nightingale and Nelson Mandela. We will also learn about the events of the Gunpowder Plot and Remembrance Day.

((2))) As musicians, we will learn to sing a range of songs, changing the rhythm, beat and pitch. We will also discuss a range of instruments to describe a piece of music.

As sports people, we will learn to improve our physical fitness and refine our fundamental movements in athletics, learn simple dances and develop our core strength and balance in gymnastics. In our team sports we will focus on throwing and catching as we play football and bench ball.



As theologists, we will compare the symbols, books and places of worship for Islam and Judaism.

As scientists, we will be biologists this term, learning all about animals and how they survive in their habitats.

As mathematicians, we will cover a wide range of skills and knowledge needed to be a Y2 mathematician.

Please help your child to practise counting in steps of 2, 5 and 10. It would be helpful if you could help familiarise your child with the name and value of coins. We will:

- Learn about place value, partitioning and representing numbers in different ways.
- Add and subtract using concrete resources and number lines.
- Name 2D and 3D shapes and measure length.

As writers, we will: apply the Year 2 grammar skills to:

- Retell the story of Handa's Surprise.
- Write a descriptive narrative inspired by Over and Under the Rainforest.
- Write a recount of the events of the Gun Powder plot.
- Use our imaginations to write creatively inspired by dragon poetry.
- Rewrite a familiar Christmas story.

As readers, we will enjoy two class texts this term: George's Marvellous Medicine and The Boy Who Grew Dragons. We will also read a range of Oliver Jeffers picture books.











Events and Dates for the Diary for Autumn Term

Whole School Events

16 th September	The Totley Show
22 nd September	Poetry assembly (Key Stage 2 only)
6 th October	Diwali celebrations across school
19 th October	PTA Pumpkin Hunt
23 rd -27 th October	Half Term holiday
17 th November	INSET Day- school closed to children
14 th December	FS2 and KS1 Panto- mime trip
19 th December	KS2 Pantomime trip



SHEFFIELD CITY COUNCIL

SCHOOL CALENDAR FOR THE 2023/24 ACADEMIC YEAR For community and voluntary controlled primary, secondary and special schools

Sep	otem	ber (20 D	ays)			Oc	October (17 Days)								November (22 Days)							
М	т	W	Т	F	S	S	M	Т	W	т	F	S	S	1	M	т	W	т	F	S	S		
				1	2	3							1				1	2	3	4	5		
4	5	6	7	8	9	10	2	3	4	5	6	7	8	(6	7	8	9	10	11	12		
11	12	13	14	15	16	17	9	10	11	12	13	14	15	1	3	14	15	16	17	18	19		
18	19	20	21	22	23	24	16	17	18	19	20	21	22		90	21	22	23	24	25	26		
25	26	27	28	29	30		23	24	25	26	27	28	29	2	27	28	29	30					
							30	31															
December (16 Days)							Ja	January (18 days)								ruar	y (16	day	rs)				
M	т	W	т	F	S	S	М	т	W	т	F	s	S	1	VI	т	W	т	F	s	S		
				1	2	3												1	2	3	4		
4	5	6	7	8	9	10	-1	2	3	4	5	6	7		5	6	7	8	9	10	11		
11	12	13	14	15	16	17	8	9	10	11	12	13	14	1	2	13	14	15	16	17	18		
18	19	20	21	22	23	24	15	16	17	18	19	20	21	1	9	20	21	22	23	24	25		
25	26	27	28	29	30	31	22	23	24	25	26	27	28	2	26	27	28	29					
							29	30	31														
Mai	rch (20 D	ays)				Ap	ril (12	2 Day	/s)				M	ay	(17	Days)					
Mai	rch (20 D W	ays) T	F	s	S	Ap M	ril (12 T	Day	/s) T	F	s	S	M		(17 I	Days W) T	F	s	S		
				F 1	S 2	S 3					F 5	S	S 7				_		F 3	S	S 5		
							М	т	W	Т					1		W	Т					
М	Т	W	Т	1	2	3	M	T 2	W 3	T 4	5	6	7	N		Т	W 1	T 2	3	4	5		
M 4	T 5	W 6	7 14 21	1 8 15 22	9 16 23	3 10 17 24	M 1 8	T 2 9 16 23	W 3 10	T 4 11	5 12	6 13	7 14	1: 2:	3	7 14 21	W 1 8 15 22	T 2 9 16 23	3 10 17 24	4 11	5 12		
M 4 11	T 5 12	6 13	7 14	1 8 15	2 9 16	3 10 17	M 1 8 15	7 2 9 16	W 3 10 17	T 4 11 18	5 12 19	6 13 20	7 14 21	1	3	7 14	W 1 8 15	T 2 9 16	3 10 17	4 11 18	5 12 19		
M 4 11 18	5 12 19	6 13 20	7 14 21	1 8 15 22	9 16 23	3 10 17 24	M 8 15 22	T 2 9 16 23	W 3 10 17	T 4 11 18	5 12 19	6 13 20	7 14 21	1: 2:	3	7 14 21	W 1 8 15 22	T 2 9 16 23	3 10 17 24	4 11 18	5 12 19		
M 4 11 18 25	5 12 19 26	6 13 20	7 14 21 28	1 8 15 22	9 16 23	3 10 17 24	M 8 15 22 29	T 2 9 16 23	W 3 10 17 24	T 4 11 18 25	5 12 19	6 13 20	7 14 21	1. 2. 2	3 0 7	7 14 21	W 1 8 15 22	T 2 9 16 23	3 10 17 24	4 11 18	5 12 19		
M 4 11 18 25	5 12 19 26	6 13 20 27	7 14 21 28	1 8 15 22	9 16 23	3 10 17 24	M 8 15 22 29	7 2 9 16 23 30	W 3 10 17 24	T 4 11 18 25	5 12 19	6 13 20	7 14 21	1. 2. 2	3 0 7	7 14 21 28	W 1 8 15 22	T 2 9 16 23	3 10 17 24	4 11 18	5 12 19		
M 4 11 18 25	5 12 19 26	6 13 20 27	7 14 21 28	1 8 15 22 29	9 16 23 30	3 10 17 24 31	M 8 15 22 29	7 2 9 16 23 30	W 3 10 17 24	T 4 11 18 25	5 12 19 26	6 13 20	7 14 21	1. 2. 2	3 0 7	7 14 21 28	W 1 8 15 22 29	T 2 9 16 23 30	3 10 17 24 31	4 11 18	5 12 19		
M 4 11 18 25 Jun M	5 12 19 26 1e (2) T	W 6 13 20 27 0 Da W	7 14 21 28 ys) T	1 8 15 22 39	2 9 16 23 30 \$ 1 8	3 10 17 24 31 8 2 9	M 8 15 22 29 Ju M 1 8	16 23 30 ly (17 T 2 9	W 3 10 17 24 Day W 3 10	T 4 11 18 25 T 4 11	5 12 19 26 F 5 12	6 13 20 27 8 6 13	7 14 21 28 8 7 14	1: 2: 2:	3 3 0 7	7 14 21 28 ust T	W 1 8 15 22 29 W	T 2 9 16 23 30 T 1 8	3 10 17 24 31 F	4 11 18 25 8 3 10	5 12 19 26 S 4 11		
M 4 11 18 25 Jun M 3 10	5 12 19 26 1e (2) T	W 6 13 20 27 W 5 12	7 14 21 28 ys) T 6 13	1 8 15 22 29 F 7 14	9 16 23 30 \$ 1 8 15	3 10 17 24 31 8 2 9 16	M 8 15 22 29 Ju M 1 8 15	7 2 9 16 23 30 1y (17 T 2 9 16	W 3 10 17 24 W 3 10 17	T 4 11 18 25 T 4 11 18	5 12 19 26 F 5 12 19	6 13 20 27 8 6 13 20	7 14 21 28 S 7 14 21	11 20 2	3 0 7	7 14 21 28 ust T	W 1 8 15 22 29 W	T 2 9 16 23 30 T 1 8 15	3 10 17 24 31 F 2 9 16	4 11 18 25 S 3 10 17	5 12 19 26 S 4 11 18		
M 4 11 18 25 Jun M 3 10 17	5 12 19 26 1e (2 T 4 11 18	W 6 13 20 27 0 Da W 5 12 19	7 14 21 28 ys) T 6 13 20	1 8 15 22 20 F 7 14 21	9 16 23 30 8 1 8 15 22	3 10 17 24 31 8 2 9 16 23	M 8 15 22 29 Ju M 1 8 15	T 2 9 16 23 30 T 2 9 16 23	W 3 10 17 24 Day W 3 10 17 24	T 4 11 18 25 T 4 11 18 25	5 12 19 26 F 5 12 19	6 13 20 27 8 6 13	7 14 21 28 8 7 14	1 2 2 2 2 1 1 1 1 1 1 1 1 1 1 1 1 1 1 1	3 0 7 M	7 14 21 28 UST T 6 13 20	W 1 8 15 22 29 W 7 14 21	T 2 9 16 23 30 T 1 8 15 22	3 10 17 24 31 F 2 9 16 23	4 11 18 25 8 3 10 17 24	5 12 19 26 S 4 11		
M 4 11 18 25 Jun M 3 10	5 12 19 26 1e (2) T	W 6 13 20 27 W 5 12	7 14 21 28 ys) T 6 13	1 8 15 22 29 F 7 14	9 16 23 30 \$ 1 8 15	3 10 17 24 31 8 2 9 16	M 8 15 22 29 Ju M 1 8 15	7 2 9 16 23 30 17 7 2 9 16 23	W 3 10 17 24 W 3 10 17	T 4 11 18 25 T 4 11 18 25	5 12 19 26 F 5 12 19	6 13 20 27 8 6 13 20	7 14 21 28 S 7 14 21	1 2 2 2 2 1 1 1 1 1 1 1 1 1 1 1 1 1 1 1	3 0 7	7 14 21 28 ust T	W 1 8 15 22 29 W	T 2 9 16 23 30 T 1 8 15	3 10 17 24 31 F 2 9 16	4 11 18 25 S 3 10 17	5 12 19 26 S 4 11 18		
M 4 11 18 25 Jun M 3 10 17	5 12 19 26 1e (2 T 4 11 18	W 6 13 20 27 0 Da W 5 12 19	7 14 21 28 ys) T 6 13 20	1 8 15 22 20 F 7 14 21	9 16 23 30 8 1 8 15 22	3 10 17 24 31 8 2 9 16 23	M 8 15 22 29 Ju M 1 8 15	T 2 9 16 23 30 T 2 9 16 23	W 3 10 17 24 Day W 3 10 17 24	T 4 11 18 25 T 4 11 18 25	5 12 19 26 F 5 12 19	6 13 20 27 8 6 13 20	7 14 21 28 S 7 14 21	1 2 2 2 2 1 1 1 1 1 1 1 1 1 1 1 1 1 1 1	3 0 7 M	7 14 21 28 UST T 6 13 20	W 1 8 15 22 29 W 7 14 21	T 2 9 16 23 30 T 1 8 15 22	3 10 17 24 31 F 2 9 16 23	4 11 18 25 8 3 10 17 24	5 12 19 26 S 4 11 18		

Denotes Bank Holidays

195 days – including 5 days to be taken as professional development days for teaching staff



Denotes School Holidays



School closed to children. INSET training day for staff.



Uniform Guide



White or navy polo shirt



Navy jumper or cardigan Navy jumper/sweater/plain hoodie on PE days



Black, grey or navy trousers or shorts



Black, grey or navy skirt



Navy gingham dress



Any school shoes or trainers



Up to two studded earrings



Watches allowed, but no smart watches

PE KIT



No make-up, nail polish or lip gloss



House team coloured t.shirt (can be without logo)



Black joggers, shorts or leggings



Hair tied back for PE and DT





Nourishing our Children to Flourish in the World

Letters Home

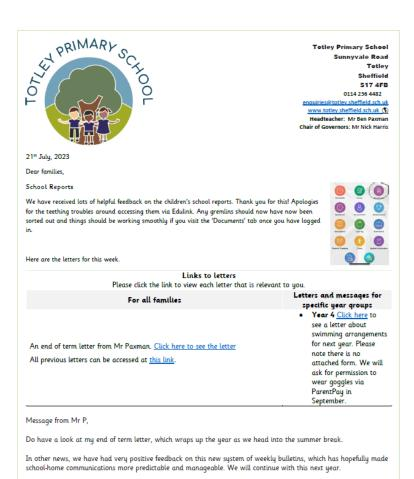
Each week, we email home a letter which contains links to whole-school or year group-specific letters.

An example is below.

Best wishes

headteacher@totleu.sheffield.sch.uk

On the website, you can also access previous letters.



View whole school letters here.

Click the link to see letters for each year group.

FS2

Year 1

Year 2

Year 3

Year 4

Year 5

Year 6

We include these links in our weekly letter too.



School Routines and Other Information

School Timings

Children should arrive to their classroom between 8.45-8.50am. At 8.50am, classroom doors will close and children will need to be dropped off at the main entrance.

Uniform

School uniform consists of a plain white or navy blue polo shirt and sweatshirt/cardigan, with black or grey on the bottom half. Shoes should be practical and safe (e.g. not flip flops and no heeled shoes), and jewellery is not permitted except a watch and up to 2 studded earrings. Make-up, nail polish and false nails are not permitted. School are able to support families financially by buying uniform and the PTA hold regular uniform sales. We hope that all families will take advantage of pre-loved uniform to help bank balances and the environment! All children are given a Totley Primary School logo badge to wear.

Attendance Policy

Please note that our attendance policy states that no absence will be authorised apart from in <u>exceptional</u> circumstances. The school attendance policy can be found on the website.

Absence

Please report any absence to the school office as soon as possible. An answer machine service is available when the school is closed. An absence and punctuality policy is available on the school website.

Homework

Our homework policy has been devised in conjunction with parents, children and staff. **Homework will be set on a**Friday to be returned to school on Wednesday. Homework in Year 2 consists of weekly reading to be logged in Boom Reader and weekly spellings in the Autumn Term.

PE

PE lessons are on Tuesday and Friday. On these days, children should come to school wearing their PE kit of a house-coloured t-shirt or white t-shirt, black shorts and PE pumps / trainers. Outdoor kits include blue or black tracksuit and trainers. Earrings must be <u>removed</u> (not taped) for PE. A reminder that new PE T-Shirts do not have the school logo and can be purchased via ParentPay/the school office.

Medicines

An SLT member or 1st-aid trained member of the admin team will administer medicines to avoid parents leaving work during the day to administer medicine to their child. This will, however, only be done if our medical form has been completed. These can be found on the school website or be collected from the school office. Please make sure that any medication which is kept in school (e.g. inhalers, epi-pens etc.) is checked to ensure it is in date.

School Meals and Milk

If you pay for your child's dinner, the price of a school meal remains at £2. Milk is priced at approx. £14 per term (23pence per day). Please make all payments on ParentPay.

Healthy Snacks and Drinks

In FS2 and KS1, children are provided with a healthy snack during the day. In KS2, children are welcome to bring a **healthy snack** to eat at break time (for example, **fruit, breadsticks or cereal bars**). Please ensure that your child has a **named water bottle** in school. Water is available for all throughout the day. We have children with severe nut allergies so please ensure that **no nuts or nut-based foods** are brought into school.

Glossary of Terms

Foundation Stage 2 (FS2): This is the child's first year at school.

Key Stage 1: This includes Year 1 and Year 2.

Key Stage 2: This includes Years 3, 4, 5 and 6. At the end of Year 6, children are assessed and undertake their Key Stage 2 SATs (Standardised Assessment Tests). Parents will receive written confirmation of their child's SATs results when they arrive in school, which -usually around the middle of July and forms part of the child's end of year report.

Special Educational Needs (SEN): Some children may need extra help or support during their time at school. Parents are always consulted and informed when this is the case.

National Curriculum Assessments. These are commonly known as SATs and are taken in the summer term in Year 2 and Year 6. Children are expected to achieve age related expectations.

Phonics. This is the process in which we teach reading. It is a process based on recognising sounds of letters, groups of letters and syllables and is linked to the development of literacy skills in general. Children's progress in phonics is assessed at the end of Y1 and communicated with parents.

Contact Information

We run an open door policy, welcome your feedback and ideas, and strive for effective communication. Should an issue arise, please do not hesitate to contact your child's class teacher or Ben Paxman (Headteacher). We hope that all issues can be resolved in this way; however, any formal complaints can be made to Mr Alex Munro, our chair of governors, at amunro@totley.sheffield.sch.uk

Headteacher email: <u>headteacher@totley.sheffield.sch.uk</u>

Class teachers can be contacted via the enquiries@totley.sheffield.sch.uk email.

Trips and Events

We are really excited to be able to get back into trips and events after so long of not being able to! Class teachers will be in touch well ahead of any trips or events to give you plenty of notice and opportunities to spread any costs.

